

Asia Multi-Asset Monthly Income Scheme - Class SGD


亚洲多元资产每月收益计划 - 新元计价类股

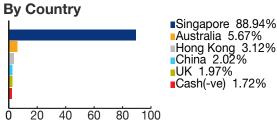
Portfolios Factsheet

Fund Objective

The investment objective of the Fund is to provide investors with regular income and capital appreciation over the medium to long term by investing primarily in equity and equity-related securities, real estate investment trusts (REITS) and debt securities, directly or indirectly, with a primary focus in the Asia Pacific region.

Asset Allocation (As at 31 Mar 2017)





Top 10 Holdings (As at 31 Mar 2017)

United Asian High Yield Bond Fd-SGD Dis United Asian Bond Fund United APAC Real Est Inc-SGD Dist Sands China Ltd

Mapletree Industrial Trust Australia And New Zealand Bank Westpac Banking Corp

Suntec REIT

Manulife US Real Estate Investment Trus Mapletree Greater China Comm Trust

By Sector

- ■Fund/ETF 75.88% Real Estate 10.79% Financials 9.66% Consumer Discretionary 3.12% Property Trusts 1.40%

 Telecommunication Services 0.87% SGD Acc 5% (Cash,SRS)
- Cash(-ve) 1.72%

Fund Details

LAUNCH DATE **April 2015**

UNIT CLASS

SGD Acc SGD Dist

FUND SIZE S\$14.70 M

NAV PRICE SGD Acc S\$1.115 **SGD Dist** S\$1.020 (As at 31 Mar 17)

SUBSCRIPTI

SGD Acc (Cash & SRS) (Cash & SRS) SGD Dist

INITIAL INVES

S\$1,000 SGD Acc SGD Dist S\$1,000 **SUB INVES**

SGD Acc S\$500 SGD Dist S\$500

MANAGEMENT FE

SGD Acc 1.00% p.a. SGD Dist 1.00% p.a.

SGD Dist 5% (Cash, SRS)

S\$100/month, S\$500/quarter

HSBC Institutional Trust

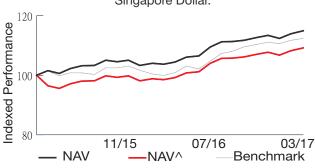
SGD Acc SG9999012710

SGD Dist SG9999012728

SGD Acc UOAMASA SP SGD Dist UOAMASI SP

Performance of Class SGD Acc

1st April 15 To 31st March 17, Performance Based in Singapore Dollar.



*The above chart reflects	s performance from the first
month end of the Fund.	^5% sales charge applied

Perf	NAV	NAV^	ВМ
1 month	0.91%	-4.14%	0.61%
3 months	1.36%	-3.70%	1.18%
6 months	3.24%	-1.92%	3.99%
1 year	10.84%	5.29%	12.47%
Since Incept	5.70%	3.02%	5.43%

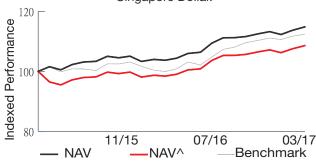
Source: Lipper, a Thomson Reuters Company • Performance of SGD Acc as at 31 Mar 17, SGD basis, with dividends and distributions reinvested, if any Performance figures for 1 mth till 1 yr show the % change, while those exceeding 1 yr show the average annual compounded return.

Benchmark (BM): 70% JP Morgan Asia Credit Index Total Return Composite and 30% MSCI AC Asia Pacific Index.

Asia Multi-Asset Monthly Income Scheme - Class SGD 亚洲多元资产每月收益计划 - 新元计价类股 Portfolios Factsheet

Performance of Class SGD Dist

1st April 15 To 31st March 17, Performance Based in Singapore Dollar.



*The above chart reflects performance from the first month end of the Fund. ^5% sales charge applied

Perf	NAV	NAV^	BM
1 month	1.03%	-4.02%	0.61%
3 months	1.41%	-3.66%	1.18%
6 months	3.25%	-1.92%	3.99%
1 year	10.74%	5.20%	12.47%
Since Incept	5.65%	2.98%	5.43%

Source: Lipper, a Thomson Reuters Company • Performance of SGD Dist as at 31 Mar 17, SGD basis, with dividends and distributions reinvested, if any. • Performance figures for 1 mth till 1 yr show the % change, while those exceeding 1 yr show the average annual compounded return.

Benchmark (BM): 70% JP Morgan Asia Credit Index Total Return Composite and 30% MSCI AC Asia Pacific Index.

Contact Details
Hotline (8 a.m. to 8 p.m. daily)
(Singapore time):
1800 22 22 228
Website: uobam.com.sa

IMPORTANT NOTICE AND DISCLAIMERS

A prospectus for the fund(s) (the "Fund(s)") may be obtained from the Manager or any of its appointed distributors. Investors should read the prospectus before deciding whether to subscribe for or purchase units in the Fund(s) ("Units"). All applications for Units must be made on application forms accompanying the prospectus or otherwise as described in the prospectus. Past performance of the Fund(s) or the Manager and any prediction, projection or forecast on the economy or markets are not necessarily indicative of the future or likely performance of the Fund(s) or the Manager. Any extraordinary performance may be due to exceptional circumstances which may not be sustainable. The value of Units and any income from the Fund(s) may fall as well as rise. The above information is strictly for general information only and must not be construed as an offer or solicitation to deal in Units, nor a recommendation to invest in any company mentioned herein. Investments in unit trusts are not obligations of, deposits in, or guaranteed or insured by UOB, UOBAM, or any affiliates or distributors. The Fund may use or invest in financial derivative instruments and you should be aware of the risks associated with investments in financial derivative instruments which are described in the Fund's prospectus. An investment in unit trusts is subject to investment risks and foreign exchange risks, including the possible loss of the principal amount invested. Investors may wish to seek advice from a financial adviser before making a commitment to invest in Units. In the event an investor chooses not to seek advice from a financial adviser, the investor should consider carefully whether the Fund(s) is/are suitable for him.