

United Global Durable Equities Fund - Class SGD

大华全球永续企业基金 - 新元计价类股

Portfolios Factsheet

Fund Objective

The investment objective of the Fund is to seek total return consisting of capital appreciation and income over the long term by investing primarily in equity and equity related securities of companies August 2015 listed and traded on stock exchanges globally.

Fund Details

LAUNCH DATE

UNIT CLASS

SGD Acc

SGD Dist

FUND SIZE S\$19.50 million

SGD Acc S\$1.114 SGD Dist S\$1.034 (As at 31 Mar 17)

SUBSCRIPT

SGD Acc (Cash & SRS) **SGD Dist** (Cash & SRS)

INITIAL INVES

SGD Acc S\$1,000 SGD Dist S\$1,000

SUB INVES SGD Acc S\$500

SGD Dist S\$500 MANAGEMENT FE

SGD Acc 1.75% p.a. SGD Dist 1.75% p.a.

SUBSCRIPTION FEE SGD Acc 5% (Cash,SRS)

SGD Dist 5% (Cash,SRS)

S\$100/month, S\$500/quarter

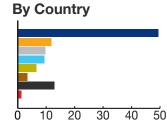
HSBC Institutional Trust

SGD Acc SG9999014005 SGD Dist SG9999014013

SGD Acc UGDESGA SP **SGD Dist UGDESGD SP**

Top 10 Holdings (As at 31 Mar 2017)

American Tower Corp Irish Continental Grp Plc Avangrid Inc Nippon Telegraph & Telephone Corp Motorola Solutions Inc Canadian National Railway Company Daito Trust Construct Co Ltd Cranswick Plc Clean Harbors Inc Waste Connections Inc



Asset Allocation (As at 31 Mar 2017)

Canada 11.44% ■Japan 9.43% UK 8.98% Ireland 6.20% Hong Kong 3.07% ■Others 12.63% Cash(-ve) 0.92%

■United States 49.17%

By Sector

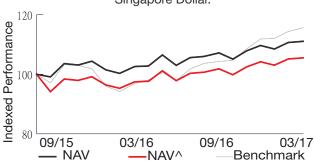
Industrials 21.14%

Materials 12.97% Financials 12.50% Health Care 11.62% ■ Information Technology 10.17% ■ Utilities 10.08%
■ Others 22.44%

Cash(-ve) 0.92%

Performance of Class SGD Acc

5th August 15 To 31st March 17, Performance Based in Singapore Dollar.



*The above chart reflects performance from the first month end of the Fund. ^5% sales charge applied

Benchmark (BM): MSCI AC World Index

| Perf | NAV | NAV^ | BM |
|--------------|-------|--------|--------|
| 1 month | 0.36% | -4.66% | 1.13% |
| 3 months | 1.27% | -3.79% | 3.40% |
| 6 months | 3.63% | -1.55% | 10.87% |
| 1 year | 8.26% | 2.85% | 19.37% |
| Since Incept | 6.87% | 3.61% | 5.85% |

Source: Lipper, a Thomson Reuters Company • Performance of SGD Acc as at 31 Mar 17, SGD basis, with dividends and distributions reinvested, if any Performance figures for 1 mth till 1 yr show the % change, while those exceeding 1 yr show the average annual compounded return.

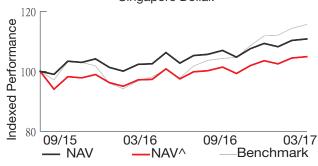
United Global Durable Equities Fund - Class SGD

大华全球永续企业基金 - 新元计价类股

Portfolios Factsheet

Performance of Class SGD Dist

5th August 15 To 31st March 17, Performance Based in Singapore Dollar.



*The above chart reflects performance from the first month end of the Fund. ^5% sales charge applied

Benchmark (BM): MSCI AC World Index

| Perf | NAV | NAV^ | BM |
|--------------|-------|--------|--------|
| 1 month | 0.45% | -4.57% | 1.13% |
| 3 months | 1.38% | -3.69% | 3.40% |
| 6 months | 3.59% | -1.59% | 10.87% |
| 1 year | 8.27% | 2.85% | 19.37% |
| Since Incept | 6.79% | 3.53% | 5.85% |

Source: Lipper, a Thomson Reuters Company • Performance of SGD Dist as at 31 Mar 17, SGD basis, with dividends and distributions reinvested, if any. • Performance figures for 1 mth till 1 yr show the % change, while those exceeding 1 yr show the average annual compounded return.

Contact Details
Hotline (8 a.m. to 8 p.m. daily)
(Singapore time):
1800 22 22 228
Website: uobam.com.sg

IMPORTANT NOTICE AND DISCLAIMERS

A prospectus for the fund(s) (the "Fund(s)") may be obtained from the Manager or any of its appointed distributors. Investors should read the prospectus before deciding whether to subscribe for or purchase units in the Fund(s) ("Units"). All applications for Units must be made on application forms accompanying the prospectus or otherwise as described in the prospectus. Past performance of the Fund(s) or the Manager and any prediction, projection or forecast on the economy or markets are not necessarily indicative of the future or likely performance of the Fund(s) or the Manager. Any extraordinary performance may be due to exceptional circumstances which may not be sustainable. The value of Units and any income from the Fund(s) may fall as well as rise. The above information is strictly for general information only and must not be construed as an offer or solicitation to deal in Units, nor a recommendation to invest in any company mentioned herein. Investments in unit trusts are not obligations of, deposits in, or guaranteed or insured by UOB, UOBAM, or any affiliates or distributors. The Fund may use or invest in financial derivative instruments and you should be aware of the risks associated with investments in financial derivative instruments which are described in the Fund's prospectus. An investment in unit trusts is subject to investment risks and foreign exchange risks, including the possible loss of the principal amount invested. Investors may wish to seek advice from a financial adviser before making a commitment to invest in Units. In the event an investor chooses not to seek advice from a financial adviser, the investor should consider carefully whether the Fund(s) is/are suitable for him.